

ESG at T. Rowe Price Investment Management, Inc.



From the Field May 2024

Key Insights

- In 2023, T. Rowe Price Investment Management, Inc. (TRPIM) continued to broaden both its corporate engagement as well as its proxy voting activity.
- In this report, we provide a summary of all TRPIM company engagements in 2023– focusing on the environmental practices, corporate governance, or social issues affecting each issuer.
- We also provide analysis of TRPIM proxy voting activity in 2023, highlighting the key management and shareholder proposal topics, and how we voted on each issue.

ore than two years have passed since T. Rowe Price Associates, Inc. (TRPA) transitioned six of its established U.S. equity and fixed income investment strategies to a new, separately SEC-registered U.S. investment adviser—T. Rowe Price Investment Management, Inc. (TRPIM). As part of this shift, TRPIM established its own separate environmental, social, and governance (ESG) team, using a similar framework and investment philosophy to TRPA, but with investment and proxy voting decisions made completely independently.

In this paper, we provide detailed analysis of TRPIM's corporate engagement and proxy voting activity during 2023.

Team In 2023, we continued to expand both our team and our capabilities. In January, we welcomed a new ESG associate analyst to TRPIM who specializes in the consumer sector. With a background as a quantitative analyst, the new addition also supports our extensive data analysis work.

H

Chris Whitehouse Head of ESG, T. Rowe Price Investment Management, Inc.

- Capabilities We continued to actively build upon our research capabilities with the introduction of the TRPIM Net Zero Module,¹ which categorizes individual holdings according to their net zero journey. We also established a dedicated net zero engagement program that focuses particularly on companies within sectors that are high emitters of greenhouse gas (GHG) emissions.
- Philosophy and process The ESG team at TRPIM is responsible for proxy voting recommendations, with individual portfolio managers maintaining the ultimate responsibility for voting decisions for companies in their portfolios. The guiding principle of every vote is "what is in the best long-term interests of the company" as viewed through the lens of shareholders. Our philosophy at TRPIM is to embed ESG considerations into a research-led, active management approach supported by dedicated ESG research resources and proprietary tools and processes. ESG considerations form part of our overall

¹ Net zero refers to a state where greenhouse gas emissions into the atmosphere are balanced by removals (such as through forests or carbon capture and storage).

investment decision making process alongside other factors to identify investment opportunities and manage investment risk. At T. Rowe Price this is known as ESG integration. Moreover, we built our TRPIM Responsible Investing Indicator Model (RIIM),² an ESG research tool, using a consistent approach and framework that builds an ESG profile for companies within our investment universe. The TRPIM RIIM covers equities and corporate bonds.

TRPIM analysts and portfolio managers integrate ESG factors alongside other financial inputs into their fundamental investment analysis, informing investment theses, company or credit ratings, and, where relevant, price targets and position sizes as appropriate to their respective mandates.

TRPIM responsible investing indicator framework

Our philosophy is to embed ESG considerations into a research-led, active management approach supported by dedicated ESG research resources and proprietary tools and processes.

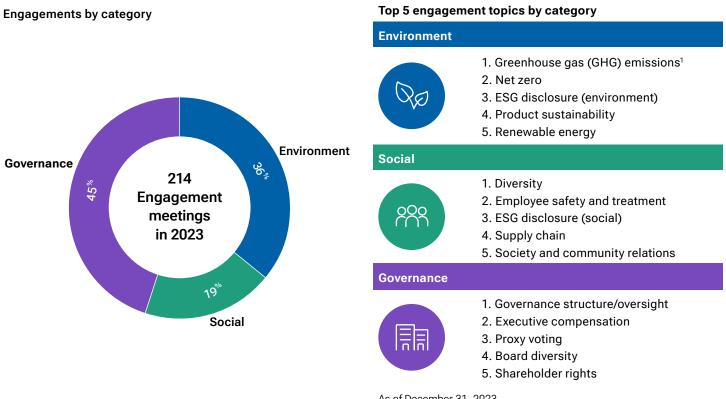
² RIIM is a proprietary ESG rating system. It rates companies in a traffic light system, measuring their environmental, social, and governance profile and flagging companies with elevated risks.

Impact pillar Measures impact opportunity, as opposed to ESG risk.1 Data are derived from proportion of revenue aligned to company's sustainable activity **RIIM profile** Materiality Integration Most relevant ESG ESG and quantitative Investment analysts factors and datasets specialists engage and portfolio analyzed to inform with analysts and managers integrate portfolio managers on analysis into investment case company ESG profiles investment thinking **Disclosure scores** Measure ESG awareness and preparedness, with data developed for companies with market cap above USD 500 million

¹ ESG risk is measured elsewhere in the model.

For certain types of investments, including, but not limited to, cash, currency positions, and particular types of derivatives, an ESG analysis may not be relevant or possible due to a lack of data. Where ESG considerations are integrated into the investment research process, we may conclude that other attributes of an investment outweigh ESG considerations when making investment decisions.

TRPIM engagements



As of December 31, 2023.

¹ Includes GHG reduction/net zero targets and financed emissions. Numbers may not total 100% due to rounding.

Source: T. Rowe Price Investment Management.

TRPIM engagements—Numbers by category

By market capitalization

	ate npanies			USD 50+	bn
	< USD 2 bn	USD 2 bn-10 bn	USD 10 bn-50 bn		
7	35	89	63	20	

By sector

						nation nology U	Re Jtilities Es	al tate
		Consum Discretic		Energy	,	Consum Staples	er Materials	Communication Services
Industrials	Financials		Health Care					
35	34	24	33	15	20	11 1	4 16	4 8

As of December 31, 2023.

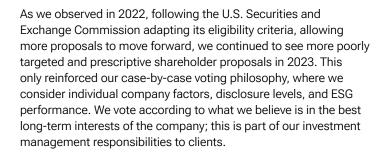
Source: T. Rowe Price Investment Management.

TRPIM 2023 proxy voting activity

5,703 management and shareholder proposals									
Management Proposals	# of Proposals	% Voted With Mgmt.	Shareholder Proposals	# of Proposals	% Voted With Mgmt.				
Elect Directors (Uncontested)	3,962	90.8%	Social, Political, or Environmental Matters	125	81.6%				
Management Compensation: Say on Pay and Equity Plans	689	90.1%	Elect Directors (Contested)	49	46.9%				
Appoint Auditors/Approve Auditor Fees	575	96.2%	Related to Compensation Policies	18	100.0%				
Routine Business and Operational Matters	123	83.7%	Adopt or Amend Shareholder Rights	14	78.6%				
Capital Structure Items	74	93.2%	Routine Business and Operational Matters	6	83.3%				
Other	64	96.9%	Other	4	50.0%				
Total	5,487		Total	216					

TRPIM shareholder proposals

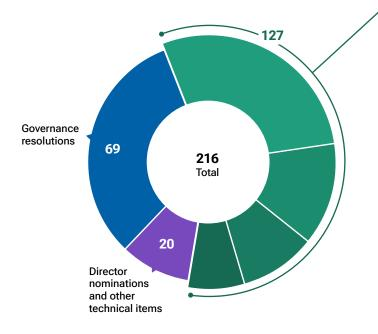
During the 12 months ended December 31, 2023, portfolios managed by TRPIM voted on 216 shareholder resolutions. Of those, 49 proposals were instances where shareholders sought to nominate directors to the board of 20 of our company holdings. Another 69 were resolutions asking companies to adopt specific corporate governance practices, and 127 were social and environmental resolutions.



Social and environmental resolutions

	Resolutions	Supported	Opposed	Elected Not to Vote ¹
Social	62	13%	87%	0%
Political	28	39%	61%	0%
Environmental	21	19%	81%	0%
Anti-ESG	16	0%	100%	0%

¹ In some cases, we may elect not to vote due to proxy contests or share blocking. Share blocking is a requirement in certain markets that impose liquidity constraints in order to exercise voting rights. We generally do not vote in these markets.





Environmental shareholder proposals

Environmental-related shareholder proposals continued to expand from calls to increase disclosure of emissions to calls on companies to adopt targets (typically science-based) to reduce emissions. A number of these types of proposals in 2023 imposed too short and unrealistic time frames to allow companies to properly evaluate and assess the size and appropriateness of targets, and in these cases, we did not support the proposal. As with all proposals, we assess climate-related proposals taking into consideration the company's business model, competitive landscape, and performance in this area. When considering environmental proposals, we supported management 81% of the time.

Social shareholder proposals Within shareholder proposals of a social nature, we continued to see a significant number calling for third-party racial audits; transparency around fair treatment of workers when collectively organizing; and, following the U.S. Supreme Court's Dobbs ruling in 2022, proposals around reproductive rights. In 2023,

we selectively supported the few proposals that we deemed to

have merit. Our framework here is to identify whether the proposal addresses a material issue of relevance to the company. With this in mind, we examine company disclosure and look at whether the company has a track record of controversies. Where these coincident factors were present, especially if we were not satisfied with the company's response to engagement efforts, we supported the proposal. In 2023, we supported 13% of shareholder proposals that dealt with social issues.



Political/lobbying activity shareholder proposals We witnessed a higher number of proposals asking for

companies, or in some cases a third party, to report on values alignment between corporate policies and political expenditure. We were more sympathetic to those proposals that focused on how lobbying and election spending aligns with corporate policy, coupled with disclosure deficiencies or evidence of controversies at the company in question. We would also note that disclosure in this area for Russell 3000 companies lags that of the S&P 500. Consequently, we supported 39% of this type of proposal.

2023 TRPIM corporate engagements

Issuer	Quarter	Е	S	G	Issuer	Quarter	Е	S	
Acadia Healthcare Co Inc	1Q23		٠	•	Boston Beer Co Inc	2Q23			
	2Q23			•		4Q23	•	٠	
Agilent Technologies Inc	4Q23			•	Braze Inc	2Q23	•	٠	
Air Lease Corp	1Q23	•	٠		Bruker Corp	4Q23			
	2Q23			•	Burlington Stores Inc	1Q23	•	٠	
Alcon Inc	1Q23	•	٠	•	BWX Technologies Inc	1Q23	•	٠	
	4Q23		٠	•	Cadence Bank	4Q23	•	٠	
Allegiant Travel Co	3Q23	•	٠	•	Caesars Entertainment Inc	2Q23		٠	
AMC Networks Inc	2Q23			٠	California Resources Corp	3Q23	•		
American Airlines Group Inc	1Q23	•	٠	•	California Water Service Group	2Q23	٠		
Apple Inc	3Q23	•	٠	•	Capitol Federal Financial Inc	3Q23	•	٠	
Applied Materials Inc	3Q23	•	٠	•	Carnival Corp	1Q23	٠	٠	
Ardagh Metal Packaging SA	3Q23	•	٠		Carpenter Technology Corp	1Q23	٠		
Assurant Inc	4Q23	•	٠	•	Casey's General Stores Inc	3Q23	٠		
Attindas Hygiene Partners Inc	3Q23	•		•	Cava Group Inc	2Q23			
Avery Dennison Corp	4Q23	•		٠	Cboe Global Markets Inc	4Q23	٠	٠	
Axis Capital Holdings Ltd	4Q23	•		•	Chesapeake Energy Corp	4Q23	٠		
Becton Dickinson & Co	3Q23	•	٠	•	Clearway Energy Inc	1Q23			
Bentley Systems Inc	3Q23	٠	٠	٠	Cognex Corp	1Q23	٠	٠	
Black Knight Inc	3Q23			٠	Community Health Systems Inc	3Q23	٠	٠	
Blueprint Medicines Corp	1Q23	٠		•	Consolidated Communications Holdings Inc	3Q23	•	•	
	2Q23			•	i loidings inc				

Environmental (E), social (S), and governance (G) classifications of all company engagements

The specific securities identified and described are for informational purposes only and do not represent securities purchased, sold, or recommended by T. Rowe Price. No assumption should be made that the securities identified were or will be profitable.

Issuer	Quarter	Е	S	G
Constellium SE	2Q23	•	•	•
Coterra Energy Inc	2Q23			•
Credo Technology Group Holding Ltd	2Q23	•	•	•
Darling Ingredients Inc	3Q23	•	•	
Devon Energy Corp	3Q23	•		•
Diamondback Energy Inc	4Q23	•		
Dollar General Corp	2Q23		•	•
·	4Q23	•	•	•
Dollar Tree Inc	2Q23		٠	•
	4Q23	•	•	•
DTE Energy Co	2Q23	•	•	•
	4Q23	•	•	•
Elanco Animal Health Inc	4Q23			٠
Element Solutions Inc	1Q23	•	•	•
Embecta Corp	3Q23	•	•	٠
Equifax Inc	2Q23			•
	4Q23	•	•	•
Equitrans Midstream Corp	1Q23	•	•	
ERO Copper Corp	2Q23	•		
ESCO Technologies Inc	1Q23		•	٠
Essential Utilities Inc	4Q23	•	•	
Exelon Corp	4Q23	•	•	•
Figs Inc	2Q23			•
Five Below Inc	1Q23	•	•	•
Five9 Inc	2Q23			•
FleetCor Technologies Inc	2Q23			•
-	4Q23	•	•	•
Ford Motor Co	2Q23	•	•	•
Fortinet Inc	1Q23	•	•	
Fortive Corp	2Q23			•
	4Q23	•	•	•
GE HealthCare Technologies Inc	2Q23	•		٠
General Electric Co	2Q23	•		•
	3Q23	•		
	4Q23	•		•
Glacier Bancorp Inc	1Q23	•	٠	•
Green Dot Corp	2Q23			٠
	2Q23	•	•	٠
Gulfport Energy Corp	2Q23		•	٠
Harvest Midstream Co	1Q23	•	•	•
Haynes International Inc	4Q23	•		
HB Fuller Co	1Q23	•		٠
Helios Technologies Inc	1Q23			•
	2Q23			•
Hibbett Inc	1Q23	•	•	•
Hilton Worldwide Holdings Inc	1Q23	•	•	•
lcosavax Inc	4Q23			•
Ingersoll Rand Inc	2Q23	•		
Installed Building Products Inc	2Q23	•	•	

Issuer	Quarter	Е	s	G
Intercontinental Exchange Inc	1Q23	•	•	•
	4023	•	•	•
Ionis Pharmaceuticals Inc	1023	•	•	•
Jaguar Land Rover Automotive PLC	1023	•	•	•
John Bean Technologies Corp	4Q23	•	•	•
Karuna Therapeutics Inc	4Q23			٠
Kenvue Inc	4Q23	•	•	•
Keysight Technologies Inc	3Q23	•		٠
Kohl's Corp	4Q23	•	•	•
Lattice Semiconductor Corp	4Q23	•		•
LGI Homes Inc	4Q23	•	٠	•
Life Time Group Holdings Inc	1Q23	•		٠
Live Oak Bancshares Inc	1Q23	•	•	•
	2Q23			•
Lululemon Athletica Inc	2Q23	•	•	٠
MACOM Technology Solutions Holdings Inc	2Q23			•
MacroGenics Inc	2Q23	•	•	•
Magnolia Oil & Gas Corp	1Q23	•		
	4Q23	•	•	
Manhattan Associates Inc	2Q23	•	•	•
Marsh & McLennan Cos Inc	2Q23	•		٠
	4Q23	•	•	•
Martin Marietta Materials Inc	2Q23	•		٠
	4Q23	•	٠	٠
Marvell Technology Inc	1Q23			٠
Mastercard Inc	2Q23		٠	•
Matador Resources Co	1Q23	•	٠	•
Match Group Inc	2Q23			•
	4Q23			•
Matson Inc	4Q23	•		•
Meritage Homes Corp	3Q23	•		•
MGE Energy Inc	3Q23	•	•	•
ModivCare Inc	2Q23			•
MongoDB Inc	2Q23	•	•	•
National Bank Holdings Corp	1Q23	•	•	•
Neogen Corp	2Q23			•
NeoGenomics Inc	1Q23	•	•	•
NexTier Oilfield Solutions Inc	2Q23	•		•
Northwestern Energy Group Inc	3Q23	•	•	
NRG Energy Inc	3Q23	•	•	•
NXP Semiconductors NV	4Q23	•	•	•
ONE Gas Inc	3Q23	•	•	•
Opendoor Technologies Inc	2Q23			•
Option Care Health Inc	1Q23	•		•
Orion SA	2Q23			•
	4Q23	•		•
Osaic Holdings Inc	2Q23		•	•
OTC Markets Group Inc	2Q23			•
Outfront Media Inc	3Q23	•	•	•

The specific securities identified and described are for informational purposes only and do not represent securities purchased, sold, or recommended by T. Rowe Price. No assumption should be made that the securities identified were or will be profitable.

lssuer	Quarter	Е	S	G	Issuer	Quarter	Е	S	G
Outset Medical Inc	1Q23	•	٠	٠	Southwest Airlines Co	3Q23	•	٠	٠
P10 Inc	1Q23	•	٠	•	Spotify Technology SA	3Q23		٠	•
Pacific Biosciences of California Inc	1Q23			•	SPX Technologies Inc	1Q23	•		•
Pacific Premier Bancorp Inc	3Q23	•	٠	•	SS&C Technologies Holdings Inc	2Q23	•	٠	•
Paycom Software Inc	2Q23			•	Starbucks Corp	1Q23		٠	
	4Q23			•		3Q23		٠	
PennyMac Financial Services Inc	2Q23			•	Stericycle Inc	4Q23	•	٠	
	3Q23	•	٠	٠	Strategic Education Inc	3Q23	•	٠	
Petco Health & Wellness Co Inc	3Q23	•	٠	•	Synopsys Inc	3Q23	•	٠	
Pinnacle Financial Partners Inc	2Q23		٠	•	TechnipFMC PLC	1Q23	•		
	4Q23	•	٠	٠	TEGNA Inc	4Q23	•	٠	
PNM Resources Inc	3Q23	٠		٠	Teleflex Inc	1Q23			
Privia Health Group Inc	1Q23	•	٠	•	Texas Capital Bancshares Inc	4Q23	•	٠	
Provident Bancorp Inc	2Q23			٠	Textron Inc	3Q23	•	٠	
	4Q23	•	٠	٠	TransDigm Group Inc	1Q23		٠	•
Public Service Enterprise Group Inc	1Q23	•	٠	•	TreeHouse Foods Inc	4Q23	•	٠	•
Quaker Chemical Corp	1Q23			٠	Tricon Residential Inc	2Q23			•
QuidelOrtho Corp	1Q23	•	٠	•	United Rentals Inc	3Q23	•		
Ranger Energy Services Inc	2Q23	•	٠	٠	Upfield BV	1Q23	•	٠	•
Raymond James Financial Inc	1Q23	•	٠	•	Upwork Inc	2Q23			•
RBC Bearings Inc	3Q23			٠	US Physical Therapy Inc	1Q23	•	٠	•
Revvity Inc	4Q23	•	٠	•	Vimeo Inc	2Q23			
RPM International Inc	1Q23	•		٠	Virtus Investment Partners Inc	1Q23	•	٠	•
Rush Enterprises Inc	2Q23	•		•	Vishay Intertechnology Inc	4Q23			
Salesforce Inc	1Q23	•	٠	•	Vizio Holding Corp	1Q23	•	٠	
	3Q23	•	٠	•	Vulcan Materials Co	1Q23	•	٠	
SBA Communications Corp	4Q23	•		•	Waste Connections Inc	1Q23	•	٠	
Sealed Air Corp	4Q23	•				4Q23	•	•	
Select Medical Holdings Corp	1Q23			•	White Mountains Insurance Group Ltd	4Q23	•	•	
Shoals Technologies Group Inc	3Q23	•	٠	•	Xcel Energy Inc	1Q23	•	٠	•
Sinclair Inc	1Q23	•	•	•		4Q23	•	٠	•
SiteOne Landscape Supply Inc	4Q23	•		•	Yum! Brands Inc	2Q23	•		•
Skyline Champion Corp	1Q23			•		3Q23	•	٠	
SM Energy Co	4Q23	٠	٠	•	Zentalis Pharmaceuticals Inc	2Q23			•
Sotera Health Co	2Q23	•	٠	•	Zurn Elkay Water Solutions Corp	4Q23	•		•
	4Q23	•	٠	•	· · · · ·				
SouthState Corp	2Q23	•	٠	•					
	2Q23	•	•						

The specific securities identified and described are for informational purposes only and do not represent securities purchased, sold, or recommended by T. Rowe Price. No assumption should be made that the securities identified were or will be profitable.

INVEST WITH CONFIDENCE™

T. Rowe Price identifies and actively invests in opportunities to help people thrive in an evolving world, bringing our dynamic perspective and meaningful partnership to clients so they can feel more confident.

Important Information

This material is being furnished for general informational and/or marketing purposes only. The material does not constitute or undertake to give advice of any nature, including fiduciary investment advice, nor is it intended to serve as the primary basis for an investment decision. Prospective investors are recommended to seek independent legal, financial and tax advice before making any investment decision. T. Rowe Price group of companies including T. Rowe Price Associates, Inc. and/or its affiliates receive revenue from T. Rowe Price investment products and services. **Past performance is not a reliable indicator of future performance.** The value of an investment and any income from it can go down as well as up. Investors may get back less than the amount invested.

The material does not constitute a distribution, an offer, an invitation, a personal or general recommendation or solicitation to sell or buy any securities in any jurisdiction or to conduct any particular investment activity. The material has not been reviewed by any regulatory authority in any jurisdiction.

Information and opinions presented have been obtained or derived from sources believed to be reliable and current; however, we cannot guarantee the sources' accuracy or completeness. There is no guarantee that any forecasts made will come to pass. The views contained herein are as of the date written and are subject to change without notice; these views may differ from those of other T. Rowe Price group companies and/or associates. Under no circumstances should the material, in whole or in part, be copied or redistributed without consent from T. Rowe Price.

The material is not intended for use by persons in jurisdictions which prohibit or restrict the distribution of the material and in certain countries the material is provided upon specific request. It is not intended for distribution to retail investors in any jurisdiction.

DISCLOSURE CONTINUES ON THE FOLLOWING PAGE.

Important Information (cont.)

Australia—Issued by T. Rowe Price Australia Limited (ABN: 13 620 668 895 and AFSL: 503741), Level 28, Governor Phillip Tower, 1 Farrer Place, Sydney NSW 2000, Australia. For Wholesale Clients only.

Brunei—This material can only be delivered to certain specific institutional investors for informational purpose only. Any strategy and/or any products associated with the strategy discussed herein has not been authorised for distribution in Brunei. No distribution of this material to any member of the public in Brunei is permitted.

Canada—Issued in Canada by T. Rowe Price (Canada), Inc. T. Rowe Price (Canada), Inc.'s investment management services are only available to Accredited Investors as defined under National Instrument 45-106. T. Rowe Price (Canada), Inc. enters into written delegation agreements with affiliates to provide investment management services.

Colombia, Chile, Mexico, Perù, Uruguay—This material is prepared by T. Rowe Price International Ltd - Warwick Court, 5 Paternoster Square, London, EC4M 7DX which is authorised and regulated by the UK Financial Conduct Authority - and issued and distributed by locally authorized distributors only. For professional investors only.

DIFC—Issued in the Dubai International Financial Centre by T. Rowe Price International Ltd which is regulated by the Dubai Financial Services Authority as a Representative Office. For Professional Clients only.

EEA—Unless indicated otherwise this material is issued and approved by T. Rowe Price (Luxembourg) Management S.à r.l. 35 Boulevard du Prince Henri L-1724 Luxembourg which is authorised and regulated by the Luxembourg Commission de Surveillance du Secteur Financier. For Professional Clients only.

Hong Kong—Issued in Hong Kong by T. Rowe Price Hong Kong Limited, 6/F, Chater House, 8 Connaught Road Central, Hong Kong. T. Rowe Price Hong Kong Limited is licensed and regulated by the Securities & Futures Commission. For Professional Investors only.

Indonesia—This material is intended to be used only by the designated recipient to whom T. Rowe Price delivered; it is for institutional use only. Under no circumstances should the material, in whole or in part, be copied, redistributed or shared, in any medium, without prior written consent from T. Rowe Price. No distribution of this material to members of the public in any jurisdiction is permitted.

Korea – This material is intended only to Qualified Professional Investors. Not for further distribution.

Mainland China—This material is provided to qualified investors only. No invitation to offer, or offer for, or sale of, the shares will be made in the mainland of the People's Republic of China ("Mainland China", not including the Hong Kong or Macau Special Administrative Regions or Taiwan) or by any means that would be deemed public under the laws of the Mainland China. The information relating to the strategy contained in this material has not been submitted to or approved by the China Securities Regulatory Commission or any other relevant governmental authority in the Mainland China. The strategy and/or any product associated with the strategy may only be offered or sold to investors in the Mainland China that are expressly authorized under the laws and regulations of the Mainland China to buy and sell securities denominated in a currency other than the Renminbi (or RMB), which is the official currency of the Mainland China. Potential investors who are resident in the Mainland China are responsible for obtaining the required approvals from all relevant government authorities in the Mainland China, including, but not limited to, the State Administration of Foreign Exchange, before purchasing the shares. This document further does not constitute any securities or investment advice to citizens of the Mainland China, or nationals with permanent residence in the Mainland China, or to any corporation, partnership, or other entity incorporated or established in the Mainland China.

Malaysia—This material can only be delivered to specific institutional investor. This material is solely for institutional use and for informational purposes only. This material does not provide investment advice or an offering to make, or an inducement or attempted inducement of any person to enter into or to offer to enter into, an agreement for or with a view to acquiring, disposing of, subscribing for or underwriting securities. Nothing in this material shall be considered a making available of, solicitation to buy, an offering for subscription or purchase or an invitation to subscribe for or purchase any securities, or any other product or service, to any person in any jurisdiction where such offer, solicitation, purchase or sale would be unlawful under the laws of Malaysia.

New Zealand—Issued by T. Rowe Price Australia Limited (ABN: 13 620 668 895 and AFSL: 503741), Level 28, Governor Phillip Tower, 1 Farrer Place, Sydney NSW 2000, Australia. No Interests are offered to the public. Accordingly, the Interests may not, directly or indirectly, be offered, sold or delivered in New Zealand, nor may any offering document or advertisement in relation to any offer of the Interests be distributed in New Zealand, other than in circumstances where there is no contravention of the Financial Markets Conduct Act 2013.

Philippines—ANY STRATEGY AND/ OR ANY SECURITIES ASSOCIATED WITH THE STRATEGY BEING DISCUSSED HEREIN HAVE NOT BEEN REGISTERED WITH THE SECURITIES AND EXCHANGE COMMISSION UNDER THE SECURITIES REGULATION CODE. ANY FUTURE OFFER OR SALE OF THE STRATEGY AND/ OR ANY SECURITIES IS SUBJECT TO REGISTRATION REQUIREMENTS UNDER THE CODE, UNLESS SUCH OFFER OR SALE QUALIFIES AS AN EXEMPT TRANSACTION.

Singapore—Issued by T. Rowe Price Singapore Private Ltd. (UEN: 201021137E), 501 Orchard Rd, #10-02 Wheelock Place, Singapore 238880. T. Rowe Price Singapore Private Ltd. is licensed and regulated by the Monetary Authority of Singapore. For Institutional and Accredited Investors only.

South Africa—Issued in South Africa by T. Rowe Price International Ltd (TRPIL), Warwick Court, 5 Paternoster Square, London EC4M 7DX, is an authorised financial services provider under the Financial Advisory and Intermediary Services Act, 2002 (Financial Services Provider (FSP) Licence Number 31935), authorised to provide "intermediary services" to South African Investors. TRPIL's Complaint Handling Procedures are available to clients upon request. The Financial Advisory and Intermediary Services Act Ombud in South Africa deals with complaints from clients against FSPs in relation to the specific services rendered by FSPs. The contact details are noted below: Telephone: +27 12 762 5000, Web: www.faisombud.co.za, Email: info@faisombud.co.za

Switzerland-Issued in Switzerland by T. Rowe Price (Switzerland) GmbH, Talstrasse 65, 6th Floor, 8001 Zurich, Switzerland. For Qualified Investors only.

Taiwan—This does not provide investment advice or recommendations. Nothing in this material shall be considered a solicitation to buy, or an offer to sell, a security, or any other product or service, to any person in the Republic of China.

Thailand—This material has not been and will not be filed with or approved by the Securities Exchange Commission of Thailand or any other regulatory authority in Thailand. The material is provided solely to "institutional investors" as defined under relevant Thai laws and regulations. No distribution of this material to any member of the public in Thailand is permitted. Nothing in this material shall be considered a provision of service, or a solicitation to buy, or an offer to sell, a security, or any other product or service, to any person where such provision, offer, solicitation, purchase or sale would be unlawful under relevant Thai laws and regulations.

UK—This material is issued and approved by T. Rowe Price International Ltd, Warwick Court, 5 Paternoster Square, London EC4M 7DX which is authorised and regulated by the UK Financial Conduct Authority. For Professional Clients only.

USA—Issued in the USA by T. Rowe Price Investment Management, Inc., 100 East Pratt Street, Baltimore, MD, 21202, which is regulated by the U.S. Securities and Exchange Commission. For Institutional Investors only.

© 2024 T. Rowe Price. All Rights Reserved. T. ROWE PRICE, INVEST WITH CONFIDENCE, and the Bighorn Sheep design are, collectively and/or apart, trademarks of T. Rowe Price Group, Inc.